An educational program of the LSU AgCenter

LSU AgCenter Botanic Gardens at Burden

4560 Essen Lane Baton Rouge, LA 70809 (225) 763-3990

http://www.lsuagcenter.com






An educational program of the LSU AgCenter

School Vegetable Gardens

David Breaux






An educational program of the LSU AgCenter

Pick a sunny location Ensure a well drained area










An educational program of the LSU AgCenter

Raised beds

Promotes well drained soil Neat appearance Add beneficial garden soil








An educational program of the LSU AgCenter

Calculate Garden Soil

8 ft. x 4 ft. x 1 ft. = 32 cu. ft. 4 ft. x 4 ft. x 1 ft. = 16 cu. ft.






An educational program of the LSU AgCenter

Soil Additives

Compost (organic matter; improves soil fertility) Peat or coconut coir (retains moisture; improves soil structure)





An educational program of the LSU AgCenter

Fertilization

Granular fertilizer (slow release) Liquid fertilizer (faster acting) Fish emulsion (organic)





An educational program of the LSU AgCenter

Fertilization

- N Nitrogen
- P- Phosphorus
- K- Potassium

N-P-K ratio 11-15-11





An educational program of the LSU AgCenter






An educational program of the LSU AgCenter

Seeds vs. Transplants

Root crops – seed (carrots, radishes, turnips) Fast start - transplants (cabbage, broccoli, tomato, lettuce)





An educational program of the LSU AgCenter





An educational program of the LSU AgCenter





An educational program of the LSU AgCenter





An educational program of the LSU AgCenter





An educational program of the LSU AgCenter

Entomology Study of Insects



Leaf footed bug

Cucumber beetle



An educational program of the LSU AgCenter

Resources

LSU Ag Center (www.lsuagcenter.com) Louisiana Vegetable Planting Guide Louisiana Home Vegetable Gardening WJBO Lawn and Garden Show





An educational program of the LSU AgCenter

Bert Hammett EBR Extension Agent and

Master Gardener Program Coordinator

225-389-3055

ahammett@agcenter.lsu.edu

